

Banner Financial Information Systems Reference Manual

FOAPAL Look - Up

Banner v. 9

Purpose: How to look – up an element of the FOAPAL string. In this manual FTVACCT will be used as an example for looking up the first 'A' (account) in the FOAPAL string.

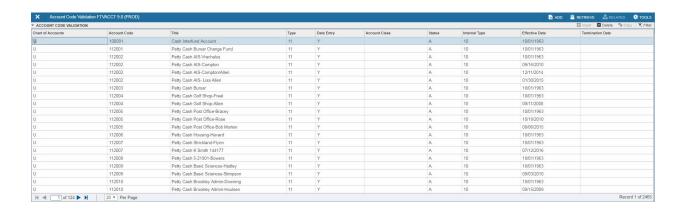
Function: Can be used to find the appropriate codes for completing a Requisition and any other written documentation.

To look – up an account code access the FTVACCT form by following these steps:


- 1. From the front page log in screen, type into the search bar: 'FTVACCT'. Press enter.
- 2. See the note on the last page of this section about how to look up other elements of the FOAPAL string.

FTVACCT


1. When you open FTVACCT, your screen will have all of the accounts listed.



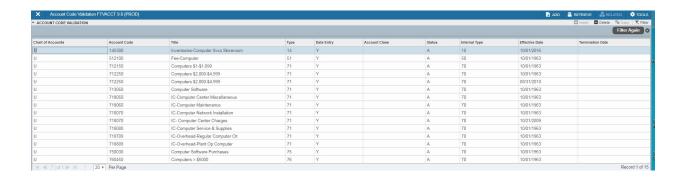
2. In order to search for a specific account, click **F7** on the keyboard. This will clear the screen and allow you to type in your specific search criteria. It will bring up a screen with a drop – down menu titled 'Add Another Field'.



3. Select from the "Add Another Field' drop – down menu, 'Title'.



- 4. Three fields appear: 'Title' 'Contains' & a blank field. Fill the blank field with key words for your title search. Example, 'Computer'. Enter the key word with wildcard symbols (%) to search for every instance that the particular key word is used in an account title. It would be entered as: **%Computer%** (See the notes on Wildcards below)
- 5. After you have entered your search criteria, press the **GO** button. This will bring up every Account that has the particular key words you have entered into your search criteria.



Notes on Wildcards

You can use the wildcards % and in the search criteria.

- 1. The character % represents any number of unspecified characters.
- 2. The character _ represents one occurrence of an unspecified character.

The following examples illustrate the use of wildcards.

To get these results	Enter this criteria
All entries that contain 'ma'	%ma%
All entries that begin with 'ma'	ma%
All entries that have 'ma' as the last two characters	%ma
All entries that have 'm' as the second character	_m%

With experience, it becomes easier to narrow your queries to get the results you want.

To Look – Up the Remaining Elements of the FOAPAL String

FTVFUND for Fund

FTVORGN for Organization

FTVPROG for Program

FTVACTV for Activity

FTVLOCN for Location